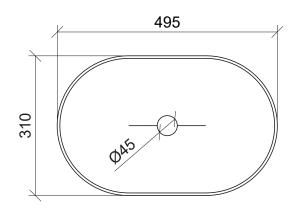
## Timberline

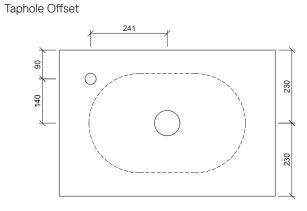
## Oval Flute

**WG** White Gloss OVF-BS-490-WG-S

**WM** White Matt OVF-BS-490-WM-U

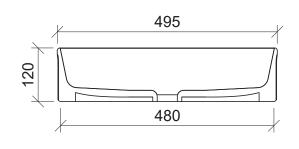






Taphole Behind





200

**Cut Out Specifications** 

Drawings

Material: Ceramic Approx Capacity: 10L Cut Out Size: 80mm

Waste Size: 32mm without overflow

Note: Due to the manufacturing process, ceramic basins will vary from their nominal stated sizes. Use the dimensions provided as a guide only. Waste not included. Refer to brochure for pricing.