Timberline

Custom Modular Laundry Collection





Why Choose Timberline



100% AUSTRALIAN MADE CABINETS

Every single cabinet in this brochure is 100% Australian made. That means you know you are getting a reliable product from a reliable source.



CUSTOM MADE DESIGNS

If you would like a wall to wall laundry we can accommodate the size with a custom made laundry system to suit your individual needs.



MIX AND MATCH

You can mix and match your selections from our huge range of cabinet colours and handles. Personalise your laundry to create the perfect look!



EASY DIY INSTALLATION

DIY Installation is easy with our modular system. Each module is built ready for you to install. No flat packs here.

Add Value

The modular laundry system is a fully customisable solution to suit your individual needs.





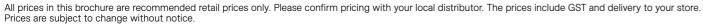
Follow us for more bathroom inspiration.





5 YEAR WARRANTY

It is with pure confidence that we guarantee all our laundry cabinets for a full 5 years. We believe in what we do!



(T)



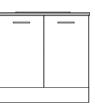
Green Tip

Look for eco-friendly detergents that are plant-based, phosphate-free,



RECREATE THIS LOOK

If you're looking for an option that is both cost-effective and looks great, this All-in-One cabinet is a great choice. Perfect for smaller spaces, this compact design provides both your cleaning and storage solutions in one.




All-in-One cabinet 915mm BAS-LC-900-COMBO | **\$1,540**



See page 34 for laundry sink details. NOTE: Available with laminate top only. Tapware and appliances not included. Top cut-outs are to be done onsite.





This layout is perfect for maximising space with the ability to hide your laundry away behind doors to keep things tidy. The combination of woodgrain and painted cabinets is a sure way to add depth and vibrancy to small spaces.



Top End Panel 16mm PNL-OPT-LND-OHPAN-L | \$58 Top Cabinet 900 x 600mm OVR-LC-900 | **\$572**

20mm SilkSurface Benchtop 916mm BTP-LBT-SST | \$724^



Complete laundry cost: \$2,849 (with standard cabinet doors instead of shaker panels)

Base Fill Panel 16mm PNL-OPT-LND-FILL-L | \$46 Base Cabinet 900mm with Sink BAS-LC-900 | \$846 LND-OPT-SINK | \$603

Green Tip

Choose shorter and cooler laundry cycles to cut down on energy consumption.



RECREATE THIS LOOK

This laundry duo is spot-on for any modern home, featuring sleek black accents alongside the inviting warmth of Prime Oak. The SilkSurface benchtop provides ample space for pre-treating stains or folding clothes, offering lasting beauty and worry-free functionality.









Base End Panel 16mm PNL-OPT-LND-FULL-L | **\$81** Base Cabinet 900mm with Sink BAS-LC-900 **\$846** LND-OPT-SINK **\$603**



This laundry is sure to be a head-turner. The combination of dark timber and White Satin cabinets add a modern touch, while the top cabinets and shelves provide ample space to keep it clutter-free. This design with its great storage options makes organisation a breeze.





Top Cabinet 900 x 600mm OVR-LC-900 \$572	Top Cabinet 900 x 600mm OVR-LC-900 \$572
1	Π
Base End Panel 16mm PNL-OPT-LND-FULL-L \$81	Base End Panel 16mm PNL-OPT-LND-FULL-R \$81



Top Cabinet 300 x 600mm OVR-LC-300-SH3 | **\$473**

20mm SilkSurface Benchtop 2232mm BTP-LBT-SST | \$1,665^





Base Cabinet 900mm with Sink BAS-LC-900 | \$846 LND-OPT-SINK | \$603





The soft grey and blue tones in this laundry create a relaxed feel, allowing for a comfortable and inviting space. The top cabinet and shelves provide additional storage solutions and are in perfect balance with the base cabinets.

Base Cabinet 900mm with Sink BAS-LC-900 | \$846 LND-OPT-SINK | \$603

Base End Panel 16mm PNL-OPT-LND-FULL-R | \$81 Complete laundry cost as pictured

\$5,159*

Complete laundry cost: \$4,415 (with standard cabinet doors instead of shaker panels)



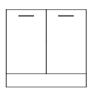
Top Cabinet 900 x 600mm OVR-LC-900 | \$572

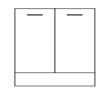
Open Shelf 900 x 200mm OSC-LC-900-SH | \$521

20mm SilkSurface Benchtop 2248mm BTP-LBT-SST | **\$1,665^**



This sleek Black Satin look will add sophistication to your laundry. Not only does It provide copious amounts of storage, the addition of a clothes rail and large laundry bench will make sorting and organising clothes effortless.

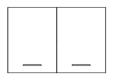




Base Cabinet 900mm BAS-LC-900 | **\$846**

Base Cabinet 900mm BAS-LC-900 | **\$846**

Base Fill Panel 16mm PNL-OPT-LND-FILL-R | **\$46** Laundry Rail 900mm LND-OPT-RAIL-BL | **\$49***





Top Cabinet 900 x 600mm OVR-LC-900 **| \$572** F

Top End Panel 16mm PNL-OPT-LND-OHPAN-R | **\$58**

*Includes Push-To-Open door upgrade | **\$61** per door. Laundry Rail | **\$49** per linear metre, minimum charge 1m. See pages 58-59 for more paint colours. **NOTE:** Tapware, sink and appliances not included. ^Laminate Benchtop | **\$295** per linear metre, minimum charge 1m.



Complete laundry cost: **\$5,498** (with standard cabinets instead of Push-To-Open doors)

—
—

Base End Panel 16mm PNL-OPT-LND-FULL-L | **\$81** Base Cabinet 450mm BAS-LC-450-DR3 | **\$748**





Top Cabinet 900 x 600mm OVR-LC-900 | **\$572** Top Cabinet 900 x 600mm OVR-LC-900 **\$572**

33mm Laminate Benchtop 3598mm BTP-LBT-LAM | **\$1,062^**

Green Tip

Instead of harsh chemicals, opt for natural stain removers like sunlight,



RECREATE THIS LOOK

Open shelves are a great way to display your favourite items and create the illusion of space. The combination of White Satin and Classic Oak cabinets gives a relaxed, natural look and add a coastal vibe to your laundry.





Base End Panel 16mm PNL-OPT-LND-FULL-L | \$81

Base Cabinet 600mm with Sink BAS-LC-600 | \$686 LND-OPT-SINK | \$603







Top Cabinet 600 x 600mm OVR-LC-600 | \$515


Open Shelf 600 x 600mm OSC-LC-600-SH2 | \$549

Base Fill Panel 16mm PNL-OPT-LND-FILL-R | \$46

20mm SilkSurface Benchtop 1282mm BTP-LBT-SST | \$941*



Infuse your laundry with a country charm by combining shaker cabinets with a painted finish. Enhance functionality with an open shelf, perfect for displaying your favourite pieces of decor or conveniently storing everyday essentials within easy reach.



Base End Panel 16mm PNL-OPT-LND-FULL-L | \$81 Base Cabinet 900mm with Sink BAS-LC-900 | \$846 LND-OPT-SINK | \$603

Base End Panel 16mm PNL-OPT-LND-FULL-R | \$81

20mm SilkSurface Benchtop 2698mm BTP-LBT-SST | \$1,955^

*Includes Sussex routed panel upgrade | \$186 per door. See page 33 for more route options. Sussex routing reduced to 3mm when using the Deluxe Soft-Close Laundry Basket System. See Main Collection Brochure for other Splice Shelf sizes. **NOTE:** Tapware and appliances not included. ^SilkSurface Benchtop | **\$724** per linear metre, minimum charge 1m.

Complete laundry cost as pictured

\$6,141*

Complete laundry cost: \$5,583 (with standard cabinet doors instead of shaker panels)



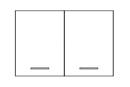
Single Pull-Out Basket 450mm BAS-LC-450-BASK | **\$1,645**

Base End Panel 16mm PNL-OPT-LND-FULL-L | \$81

Splice Shelf 900mm SPL-S-900 | \$291



The combination of bold colours, elegant gold handles and spacious storage makes for a bright, statement look in your laundry. The laundry rail gives you plenty of room to organise your clothes and ensure they stay dry and crease-free whatever the weather.



Top Cabinet 900 x 600mm OVR-LC-900 | **\$572** Top Cabinet 900 x 300mm OVR-LC-900-300 | **\$453**



Laundry Rail 900mm LND-OPT-RAIL-CR **| \$49*** Base Cabinet 450mm BAS-LC-450-DR3 | **\$748**

Base Fill Panel 16mm PNL-OPT-LND-FILL-R | **\$46** 20mm SilkSurface Benchtop 2682mm BTP-LBT-SST | **\$1,955^**

*Includes Push-To-Open door upgrade | **\$61** per door. Laundry Rail | **\$49** per linear metre, minimum charge 1m. **NOTE:** Tapware and appliances not included. ^SilkSurface Benchtop | **\$724** per linear metre, minimum charge 1m. See pages 33-35 for accessories and optional extras.

Complete laundry cost: **\$5,983** (with all standard cabinet handles instead of Push-To-Open)

Top Cabinet 900 x 600mm Top End Panel 16m

Top End Panel 16mm PNL-OPT-LND-OHPAN-R | **\$58**

Base End Panel 16mmBase Cabinet 900mm with SinkPNL-OPT-LND-FULL-L\$81LND-OPT-SINK\$603

OVR-LC-900 | **\$572**







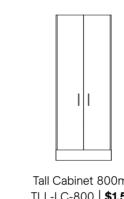
Green Tip

Need to upgrade your appliances? Consider energy-efficient models with a good water rating.



RECREATE THIS LOOK

This laundry is designed to make your life easier and look great! The vertical routed panels are complimented perfectly by the gold handles and tapware, making it a truly luxurious laundry. And you can rest assured you will have enough space for all your storage needs.



Tall Fill Panel 16mm PNL-OPT-LND-TLFIL-L | \$71

Tall Cabinet 800mm TLL-LC-800 | \$1,557





Top Cabinet 450 x 600mm OVR-LC-450 | \$417

Base Cabinet 900mm with Sink BAS-LC-900 | \$846 LND-OPT-SINK | \$603

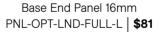
33mm Laminate Benchtop 2232mm BTP-LBT-LAM | \$679^



Complete laundry

cost as pictured

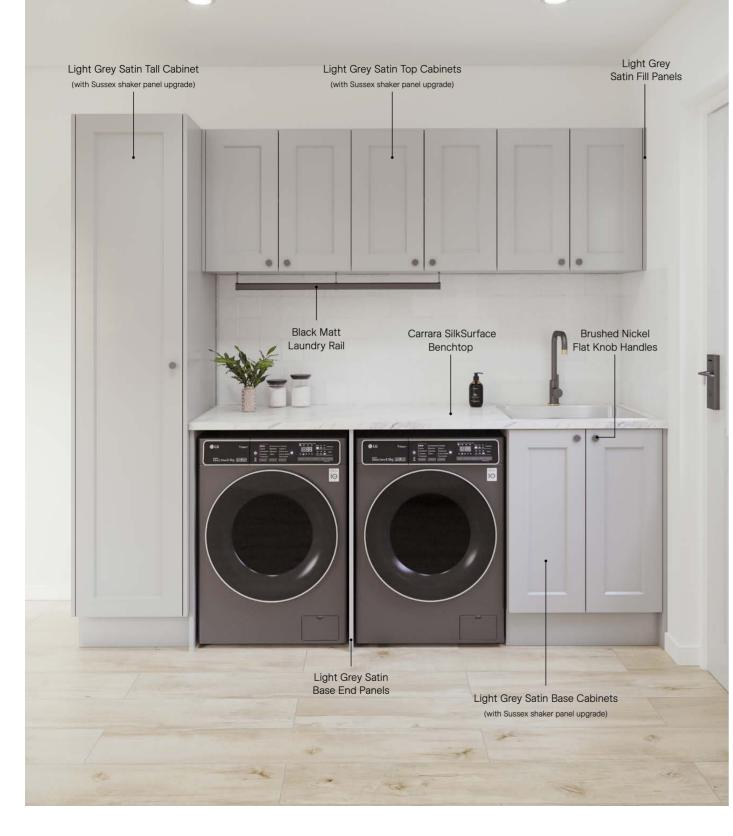
\$6,799*



Base End Panel 16mm PNL-OPT-LND-FULL-R | \$81


Pro Tip

Laundry makeover? Avoid shifting the sink and appliances to prevent moving plumbing and electrical work.



RECREATE THIS LOOK

The Light Grey Satin finish and Sussex routed cabinet doors have been combined to provide this laundry with a traditional finish. Plus the tall cupboard offers extra storage space for your linens to keep them neatly packed away.



Complete laundry cost as pictured

\$7,716*

Complete laundry cost: \$5,856 (with standard doors and drawers instead of shaker panels)





Top Cabinet 600 x 600mm OVR-LC-600 | \$515

Top Cabinet 600 x 600mm OVR-LC-600 | **\$515**



Laundry Rail 1000mm LND-OPT-RAIL-BL | \$49*

Base End Panel 16mm PNL-OPT-LND-FULL-L | \$81


Base Fill Panel 16mm PNL-OPT-LND-FILL-L | \$46

20mm SilkSurface Benchtop 1948mm BTP-LBT-SST | **\$1,448***

Go **bold** where you fold

Elevate your laundry experience by infusing it with personality and charm. Pair Timberline cabinetry with anything from your favourite artwork to scented candles and storage baskets. Let your creativity flow as you curate a space that's both functional and beautiful.

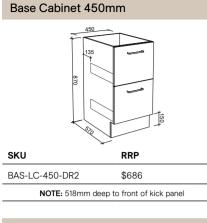




 1. Macey Natural Laundry Storage Basket www.adairs.com.au/homewares/storage/adairs/ macey-natural-laundry-storage-basket/ | 2. Pompom Turkish Cotton Hand Towel - Fairy Floss www.missapril.com.au/collections/hand-towels/products/pompom-turkish-cotton-hand-towel-fairy-floss | 3. Nala Japanese Honeysuckle Candle 310g www.adairs.com.au/homewares/home-fragrance/adairs/ nala-japanese-honeysuckle-candle-310g/ | 4. Wild Sage & Citrus Laundry Dryer Ball Set www.ecoya.com. au/collections/laundry-collection/products/wild-sage-citrus-laundry-dryer-ball-set | 5. Umbrella Tree Garden Pot www.freedom.com.au/product/24596466 | 6. Timberline Laundry Cabinets in Emerald Green Satin | 7. Timberline Laundry Cabinets in Boston Oak | 8. Home, by Bri Chelman www.gioia.com. au/products/home-2 | 9. Round Green Metal Dust Bin www.adairs.com.au/homewares/home-decor/ adairs/round-green-metal-dust-bin/ | 10. Mixed Size Silver Clothes Pegs www.bestpegs.com.au/product/ 50-pack-steel-clothes-pegs/ | 11. Stain Remover Spray Dispenser Bottle www.thedirtcompany.com.au /collections/shop/products/stain-remover-spray-dispenser-bottle



LAUNDRY MODULES



LH OR RH HINGE

NOTE: 518mm deep to front of kick panel

COMES WITH 2 PULL-OUT BASKETS

NOTE: 518mm deep to front of kick panel

RRP

\$1,762

RRP

\$46

\$46

RRP

\$601

SKU

SKU

SKU

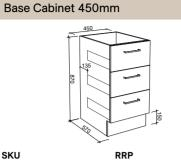
30

BAS-LC-600-BASK

Base Fill Panel 16mm

BAS-LC-450

Base Cabinet 600mm



SKU

BAS-LC-450-DR3 \$748 NOTE: 518mm deep to front of kick panel

Base Cabinet 450mm



COMES WITH 1 PULL-OUT BASKET SKU RRP

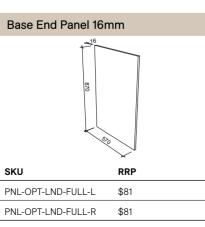
BAS-LC-450-BASK \$1,645 NOTE: 518mm deep to front of kick panel

Base Cabinet 600mm



SKU BAS-LC-600 \$686

NOTE: 518mm deep to front of kick panel





NOTE: 518mm deep to front of kick panel

Base Cabinet 450mm



COMES WITH 1 FLIP-DOWN BASKET SKU RRP

BAS-LC-450-BASKFLIP \$1,645 NOTE: 518mm deep to front of kick panel



NOTE: 518mm deep to front of kick panel



Tall Cabinet 450mm




LH OR RH HINGE RRP

TLL-LC-450 NOTE: 518mm deep to front of kick panel. Fingerpull not available on tall units.

Tall Fill Panel 16mm

SKU





Top Cabinet 450 x 600mm



SKU RRP PNL-OPT-LND-TLFIL-L \$71 PNL-OPT-LND-TLFIL-R \$71

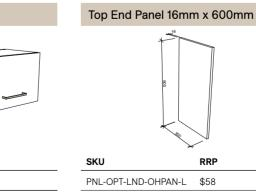
SKU

OVR-LC-450



SKU

OVR-LC-450-300



PNL-OPT-LND-OHPAN-R \$58



Top Cabinet 900 x 300mm* SKU RRP OVR-LC-900-300 \$453

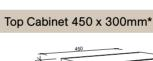
aro ta	
SKU	RRP
BAS-LC-900	\$846

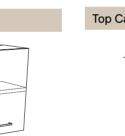
PNL-OPT-LND-FILL-L

PNL-OPT-LND-FILL-R

Base Cabinet 900mm

Top Cabinet 900 x 600mm







RRP

\$1,557 NOTE: 518mm deep to front of kick panel. Fingerpull not available on tall units.



RRP

ሑ		4	-	
ъ	4	۰I	1	



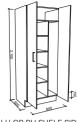
LH OR RH HINGE RRP

\$291

- 1	1
- 1	
- 1	
- 11	
- 11	

\$ 5	8			
_				

Tall Cabinet 800mm



LH OR RH SHELF SIDE RRP

TLL-LC-800-BR

SKU

\$1,769 NOTE: 518mm deep to front of kick panel. Broom section is 250mm wide. Fingerpull not available on tall units.

Top Cabinet 600 x 600mm



RRP

\$515

SKU

OVR-LC-600

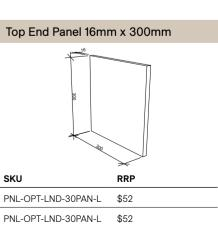
Top Cabinet 600 x 300mm*



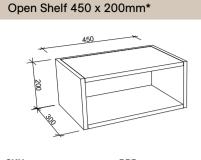
SKU

OVR-LC-600-300

RRP \$366



LAUNDRY MODULES



SKU RRP OSC-LC-450-SH \$372

Top Cabinet 300 x 600mm

RRP

\$439

RRP

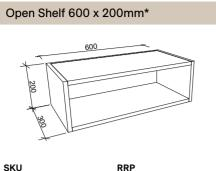
\$531

SKU

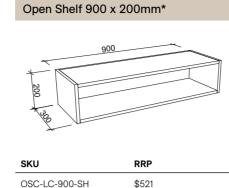
SKU

OVR-LC-300-SH2

Open Shelf 450 x 600mm



OSC-LC-600-SH \$460



Open Shelf 450 x 600mm

RRP SKU OSC-LC-450-SH2 \$494

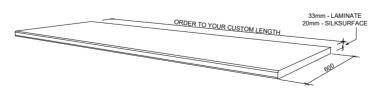


All In One 915mm

OSC-LC-450-SH3



Benchtops[^]



MAX LAMINATE BENCHTOP LENGTH = 3600mm | MAX SILKSURFACE BENCHTOP LENGTH = 3000mm ROUNDED FRONT TO LAMINATE BENCHTOP | FLAT FRONT TO SILKSURFACE BENCHTOP

	RRP	BENCHTOP	SKU	RRP (Min. charge for 1m)
00-COMBO	\$1,540	33mm Laminate Benchtop	BTP-LBT-LAM	\$295 per linear metre
TE: 518mm deep t	to front of kick panel	20mm SilkSurface Benchtop	BTP-LBT-SST	\$724 per linear metre

*Top cabinets mounted directly above open shelves require handles or Push-To-Open upgrade. See page 33 for PTO upgrade. Fingerpull not available. ^Benchtops are to be purchased with laundry modules and cannot be ordered separately. Laminate benchtops are laminated both ends. Minimum charge for 1m. Cut-outs to be done onsite.

CABINET UPGRADE OPTIONS

Cabinet Colours		
	SKU	RRP (Per cabinet)
Laminex Melamine Special Colours	COL-OPT-LML	\$244
Polytec Melamine Special Colours	COL-OPT-PML	\$244
Polytec Ravine/Legato Special Colours	COL-OPT-PRL	\$337
Special Paint Colour	COL-OPT-SPC	\$244
All other Non Standard Melamine Colours		\$POA

Did You Know? You can upgrade to shaker or routed doors on any laundry module. Drawer and door widths might vary depending on cabinet layout. Available in painted finishes only. *NOTE: Double charge applies per tall cabinet door panel.

Door/Drawer Upgrade Options				
	SKU	RRP (Per panel or front)*		
Upgrade to Victoria Shaker per Panel	ROU-OPT-VICTORIA	\$186		
Upgrade to Sussex Routed Shaker per Panel	ROU-OPT-SUSSEX	\$186		
Upgrade to Classic Routed Shaker per Panel	ROU-OPT-CLASSIC	\$120		
Upgrade to Linear Routed per Panel	ROU-OPT-LINEAR	\$120		
Upgrade to Quilted Routed per Panel	ROU-OPT-QUILTED	\$120		
Upgrade to Vertical Routed per Panel	ROU-OPT-VERTICAL	\$120		



Sussex Vertical

Push-To-Open Hinge		
	SKU	RRP (Per door)
Upgrade laundry module with to Push-To-Open hinge (per door)	UPG-OPT-DOOR-PTO	\$61

CABINET & DRAWER INTERIORS

The classic white cabinet interiors, made from melamine, are durable and able to withstand daily wear and tear. Adjustable shelves and drawers fitted with soft-close fittings guarantee a clean and organised look. Every cabinet comes with a 5 year warranty and is proudly manufactured in Australia.



RRP SKU OVR-LC-300-SH3 \$473

Open Shelf 600	
SKU	RRP
OSC-LC-600-SH2	\$549





LAUNDRY SINK

Our 61 litre 304 stainless steel laundry sink is useful for handwashing clothes, treating stains and even just cleaning up around the house. It can be dropped into a slab or laminate top with ease.



Includes plug and waste.

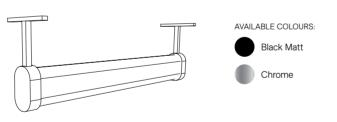
Stainless Steel Laundry Sink			
SKU	RRP		
LND-OPT-SINK	\$603		

NOTE: Minimum base unit required 600mm W x 570mm D.

LAUNDRY RAIL

The laundry rail gives you plenty of room to organise your clothes and ensure they stay dry and crease-free whatever the weather.

Laundry Rail	
SKU	RRP
LND-OPT-RAIL-CR	\$49 per metre
LND-OPT-RAIL-BL	\$49 per metre



NOTE: Please specify required length and colour when ordering. End flanges and centre flange included in pricing. Minimum charge for 1m.

LAUNDRY BIN

Easy to install, easy to clean and easy to use! Keeping your new laundry space neat and tidy is easy with your new stainless steel bin. Complete with push-to-open lid for ease of use.

4L Stainless Steel Bin		
SKU	RRP	
WB-OPT-BIN	\$115	

NOTE: Alterations to the size and position of the base cabinet internal shelf will be made to accommodate for the bin. Sent loose for onsite installation.



LAUNDRY BASKET SYSTEM

Available in pull-out and flip-down options, laundry basket systems are perfect for keeping dirty laundry out of sight and preparing for the next load of washing. Baskets are removable for ease of use and complete with air vents to reduce build up of moisture.

Single Pull-Out Basket 450mm Cabinet, 48L Capacity



Single Pull-Out Basket (Base 450mm, 48L Capacity)	Cabinet BAS-LC-450-BASK	\$1,645

Single Flip-Down Basket 450mm Cabinet, 48L Capacity



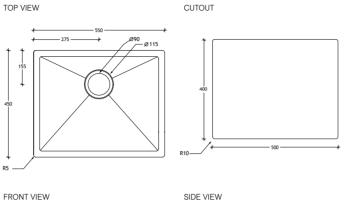
SIZE Single Flip-Down Basket (Base Cabinet 450mm, 48L Capacity)

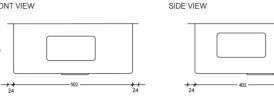
IN-DRAWER POWERPOINTS

The in-drawer powerpoint is a simple but practical addition. For multi-drawer cabinets just let us know which drawer you would like it in. Standard position top drawer unless specified otherwise. **Please note: an electrician will be required to hardwire the powerpoint during installation.**

In-drawer Powerpoint (each)	
SKU	RRP
PPT-OPT-INDRW	\$164









Double Pull-Out Baskets 600mm Cabinet, 70L Capacity

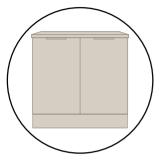
SIZE	SKU	RRP
Double Pull-Out Baskets (Base Cabinet 600mm, 70L Capacity)	BAS-LC-600-BASK	\$1,762

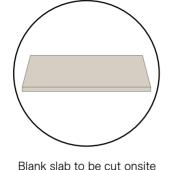
SKU	RRP
BAS-LC-450-BASKFLIP	\$1,645



How it Works

WHAT WE GIVE YOU



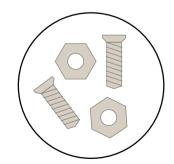


Fully assembled individual modular cabinets

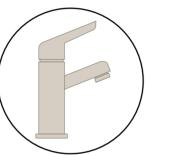
WHAT YOU NEED



Cabinet maker or DIY handyman for installation of cabinets in your laundry



Screws, bolts or plugs for fixing vour cabinets to the wall



Laundry sink and tap

Plumber for connecting your

sink and washing machine



Tools required for installation including level, planer, screw gun, drill, drill bits, hole saws, jigsaw, etc.

Ordering Checklist

The modular laundry cabinets in this brochure let you configure endless combinations and layouts. But before you let your creative side run wild, a bit of planning is needed to ensure that you end up with the stunning laundry you're looking for.

CHECKLIST

- Measure the total overall size you have available. Remember to make allowance for wall tiles if your laundry hasn't yet been tiled.
- Check your washing machine and tumble dryer sizes and confirm with the manufacturer how much free space is required around them. We advise that you provide a bit too much free space rather than too little. This ensures that if you replace your machines later you won't be left with a space that is too small. Minimum 650mm gap is recommended.
- Select your preferred cabinet layout from the options.
- Check your laundry sink size with your plumber. We recommend a 900mm base cabinet to fit the sink. Some smaller sinks may fit into a 600mm base cabinet.
- Place the sink next to your washing machine. This allows your plumber to connect the water pipes for the machine.
- Work out your benchtop length. Once you have your cabinet layout confirmed, you can do this by adding up the CABINET + END PANEL + WASHING MACHINE sizes to work out the overall benchtop length. NOTE: Maximum laminate benchtop length = 3600mm. Maximum SilkSurface benchtop length = 3000mm. Cut outs are to be done onsite.

THINGS TO CONSIDER

Does the side of your cupboard butt up against a wall? If so, be sure to order a FILLER PANEL to go between the wall and the side of the cupboard. This allows for a neat finish and helps to prevent doors and drawers from scraping up against the wall.

• And what if they don't butt up to a wall?

END PANELS provide a tidy finish for washing machines, dryers and cupboards that don't butt up against a wall, creating a smarter looking space overall. Of course, this isn't mandatory - the sides of all Timberline laundry modules are finished in the same colour at the fronts, making a neat, finished cabinet.

• For wall to wall laundries...

If you are creating a wall to wall laundry we can make a special width cabinet to suit! For example, we can reduce the size of a 900mm cabinet to 850mm, priced on next size up.

Not all appliances are created equal!

Be sure to consider the depth of your chosen appliances when designing your laundry. Different appliances are different sizes, and so they may protrude further than the benchtop when installed, rather than sitting flush with the top edge.

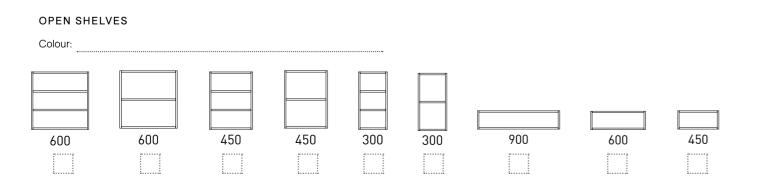
• Avoiding cabinet and drawer creep...

Ensuring that you start with a level surface before installation is the best way to avoid cabinet doors and drawers from unexpectedly creeping open. Be sure to check out the Installation Instructions at timberline.com.au in preparation for cabinet installation and drawer adjustments.

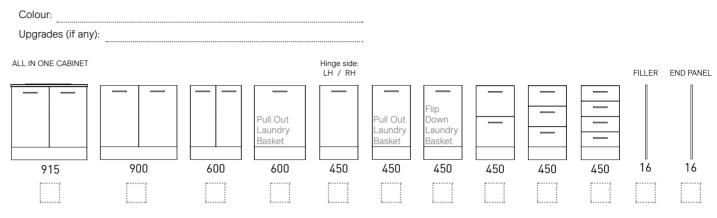
MODULAR LAUNDRY SYSTEM ORDER FORM

To make life easy, fill this form in with your customer. Please enter quantities in corresponding boxes below. Fax to: 02 6773 8555 Email to: sales@timberline.com.au

Purchase Order No: Date: CUSTOMER DETAILS Customer Name: Customer Signature: Customer Signature: MODULAR LAUNDRY SYSTEM TALL CUPBOARDS/SHELVES/FILL PANEL OVERHEAD CUPBOARDS/END PANEL								
Purchase Order No: Date: CUSTOMER DETAILS Customer Contact No: Customer Signature: Customer Email: MODULAR LAUNDRY SYSTEM Customer Email: TALL CUPBOARDS/SHELVES/FILL PANEL OVERHEAD CUPBOARDS/END PANEL Colour: Upgrades (if any): Upgrades (if any): Upgrades (if any): Shelf side: Hinge side: LH / RH FILER PANEL Shelf side: Hinge side: LH / RH FILER PANEL Shelf side: Hinge side: LH / RH FILER PANEL Shelf side: Hinge side: LH / RH FILER PANEL Shelf side: Hinge side: LH / RH FILER PANEL Shelf side: Hinge side: LH / RH FILER PANEL Shelf side: Hinge side: LH / RH FILER PANEL Shelf side: Hinge side: LH / RH FILER PANEL Shelf side: Hinge side: LH / RH FILER PANEL Shelf side: Hinge s	STORE DETAIL	.S						
CUSTOMER DETAILS Customer Name: Customer Signature: Customer Email: Customer Email: MODULAR LAUNDRY SYSTEM TALL CUPBOARDS/SHELVES/FILL PANEL Colour: Upgrades (if any): BND PANEL Upgrades (if any): Upgrades (if any): BND PANEL Upgrades (if any): BND PANEL	Company Name:				Completed by:			
Customer Name: Customer Contact No: Customer Signature: Customer Email: MODULAR LAUNDRY SYSTEM OVERHEAD CUPBOARDS/SHELVES/FILL PANEL Colour: Colour: Upgrades (if any): Upgrades (if any): Shef side: Hinge side: LH / RH FILLER PANEL 900 600 450* 16 900 600 450* 16	Purchase Order No:				Date:			
Customer Name: Customer Contact No: Customer Signature: Customer Email: MODULAR LAUNDRY SYSTEM OVERHEAD CUPBOARDS/SHELVES/FILL PANEL Colour: Colour: Upgrades (if any): Upgrades (if any): Shef side: Hinge side: LH / RH FILLER PANEL 900 600 450* 16 900 600 450* 16								
Customer Signature: Customer Email: MODULAR LAUNDRY SYSTEM TALL CUPBOARDS/SHELVES/FILL PANEL OVERHEAD CUPBOARDS/END PANEL Colour: Colour: Upgrades (if any): Upgrades (if any): Shelf side: Hinge side: LH / RH FILLER PANEL 900 600 450* 16 900 600 450* 800 800 450* 16	CUSTOMER DE	ETAILS						
MODULAR LAUNDRY SYSTEM TALL CUPBOARDS/SHELVES/FILL PANEL Colour: Upgrades (if any): Upgra	Customer Name:	<u>.</u>			Customer Contact No:			
TALL CUPBOARDS/SHELVES/FILL PANEL OVERHEAD CUPBOARDS/END PANEL Colour:	Customer Signature	e:			Customer Email:			
TALL CUPBOARDS/SHELVES/FILL PANEL OVERHEAD CUPBOARDS/END PANEL Colour:								
Colour: Colour: Upgrades (if any): Upgrades (if any): Sheff side: Hinge side: Hinge side: Hinge side: LH / RH Hinge side: Hinge side: Hinge side: 900 600 450* 16 900 600 450* 16 900 600 450<*	MODULAR LAU	JNDRY SYSTE	EM					
Upgrades (if any): Upgrades (if any): Sheff side: Hinge side: LH / RH Hinge side: Hinge side: LH / RH Filler PANEL P00 600 450* 16 900 600 450* 16 900 600 450* 16 900 600 450* 16 900 600 450* 16 900 600 450* 16 900 600 450* 16 900 600 450 16 900 600 450 16 900 600 450 16 16	TALL CUPBOARI	DS/SHELVES/F	ILL PANEL	-	OVERHEAD CUPBO	ARDS/END PANE	EL	
Upgrades (if any): Upgrades (if any): Sheff side: Hinge side: LH / RH Hinge side: Hinge side: LH / RH Filler PANEL P00 600 450* 16 900 600 450* 16 900 600 450* 16 900 600 450* 16 900 600 450* 16 900 600 450* 16 900 600 450* 16 900 600 450 16 900 600 450 16 900 600 450 16 16	Colour:				Colour:			
Shef side: Hinge side: FILER PANEL Image: Side:					Upgrades (if any):			
Hinge side: LH / RH END PANEL P00 600 450* 16 B00 800 450* 450 16 900 600 450 16 P00 600 16 P00 16 P00 600 16 P00 16 P	Shelf side:		Hinge side:					
$\begin{array}{c ccccccccccccccccccccccccccccccccccc$	[] [F1						END PANEL
$\begin{array}{c ccccccccccccccccccccccccccccccccccc$								
800 800 450* 16 900 600 450* 16 900 600 450* 16 900 600 450* 16 900 600 450 16 900 600 450 16 900 600 450 16 900 600 450 16								
B00 800 450* 450 16 900 600 450 16								
B00 800 450* 450 16 900 600 450 16					900	600	450	16
B00 800 450* 450 16 900 600 450 16								
800 800 450* 450 16 900 600 450 16								
								END PANEL
	800	800	450*	450 16	900	600	450	။ 16
		۰	si	ii	si	······i	1	1i



BASE CUPBOARDS/FILLER/END PANEL



NOTE: Hinge side to be specified on all single doors

SHAKER PANEL UPGRADE (Please circle	required items)
Victoria*	Susse
Linear^	Quilte

Module/s (please specify):

* Victoria and Sussex: add \$186 per door/drawer, \$372 per tall unit door

[^] Classic, Linear, Quilted and Vertical: add **\$120** per door/drawer, **\$240** per tall unit door

ACCESSORIES (Please circle required items)	
Laundry Sink	4L Stainless
In-Drawer Powerpoint LOCATION:	

HANDLES

BASE CABINETS	0
Handle Type:	H
Handle Size:	н
Handle Colour:	Н
Fingerpull / Push to Open [†] (please circle):	Fi

[†]Push To Open add extra **\$61** per door

BENCHTOP		
Laminate / SilkSurface [*]	(please circle)	Length:
[‡] Maximum benchtop lengths:	Laminate = 3600mm, Silks	Surface = 3000mm

Check the pricelist pages to confirm available options. Please check your selection carefully as Timberline cannot be held responsible for incorrect choices.

Timberline

X*	Classic [^]
d^	Vertical [^]

Steel Bin	Laundry Rail
	LENGTH:
	COLOUR:

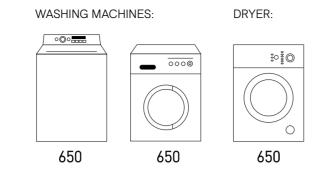
OVERHEAD CABINETS

Handle Type:
Handle Size:
Handle Colour:
Fingerpull / Push to Open [†] (please circle):

Colour: ..

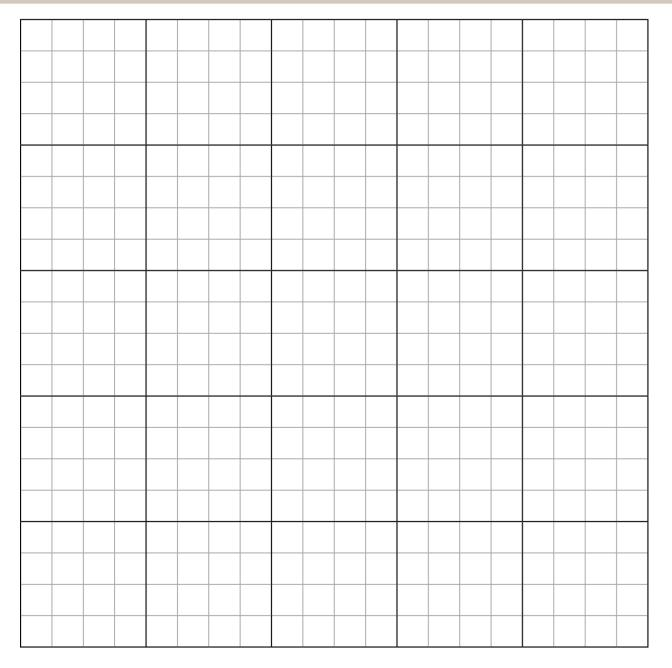
PRO TIP - CONSIDER YOUR APPLIANCE SIZE

- Keep in mind the width and depth of your appliances when designing your new laundry. Most appliances are 650mm wide however depth can vary and they may protrude further than the benchtop when installed, rather than sitting flush with the top edge.
- **NOTE:** It is always best to check with the manufacturer for the required space around your appliance.



LAYOUT GRID

Use the scale drawings and the layout grid below to design your own laundry layout. 4 Blocks = 1m Scale 1:25



(T)


Timberline's modular laundry system was perfect for this DIY renovation!



Cabinet Handles

What a selection! Choose from chrome, brushed, black or gold - long or short - square or curved. We've got them all! Customise your cabinet with any of these stunning handle options at no extra cost!





*Denotes handles suitable size for shaker cabinets



Cabinet Handles Continued

ECLIPSE HANDLE*

Attaches in the standard position towards top of door and drawer fronts. Available in 110mm.









Brushed Nickel

Black



FINGERPULL*



Notes for Fingerpull Option: Usable drawer height is reduced with fingerpull. Drawer and door widths might vary depending on cabinet layout. Available in all colours.

Painted

Woodgrain

FLAT KNOB* Available in 26mm.





Brushed Nickel



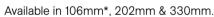


Black

















Brushed Gold

LOFT HANDLE

Attaches on the top of door and drawer fronts. Available in 200mm* & 350mm.



LORD HANDLE Available In 120mm*, 215mm, 310mm & 410mm. Chrome Brushed Nickel Gunmetal MONARCH HANDLE Available In 150mm*, 240mm, 340mm & 435mm. Chrome Brushed Nickel Gunmetal OVA HANDLE Attaches on the top of door and drawer fronts. Available in 100mm*, 200mm* & 350mm. Brushed Nickel Chrome **RETRO HANDLE*** Available In 105mm.

Brushed Nickel



ROUND KNOB*

Available in 26mm.

Chrome






Brushed Nickel

*Denotes handles suitable size for shaker cabinets


44



Cabinet Handles Continued

SOLID LIP HANDLE

Attaches in the standard position towards top of door and drawer fronts. Available in 50mm* & 178mm.



Available in 224mm & 352mm.





Black

Satin Gold

WAVE HANDLE

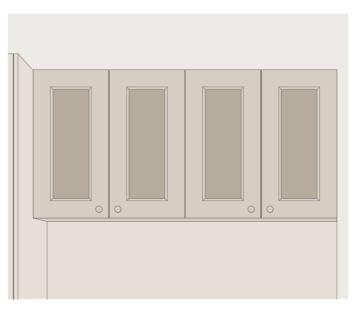
Attaches on the top of door and drawer fronts. Available in 200mm* & 350mm.



HANDLE MOUNTING HOLE CENTRES

ARCH		ECLIPSE		OVA	
244mm	224mm Holes	110mm	96mm Holes	100mm	64mm
340mm	320mm Holes			200mm	128mm
CRESCENT		KNURLED BAR		350mm	256mm
	C faran I la la s	106mm	96mm Holes		
96mm	64mm Holes	— 202mm	192mm Holes	RETRO	
CURVE		330mm	320mm Holes	105mm	64mm Holes
198mm	160mm Holes				
359mm	320mm Holes	LOFT		SOLID LIP	
DUIKE		200mm	160mm Holes	50mm	32mm Holes
DUKE		350mm	256mm Holes	178mm	160mm Holes
200mm	128mm Holes	_			
400mm	320mm Holes	LORD		SQUARE	
D		120mm	96mm Holes	224mm	192mm Holes
104mm	96mm Holes	215mm	192mm Holes	352mm	320mm Holes
138mm	128mm Holes	310mm	288mm Holes		
230mm	224mm Holes	410mm	384mm Holes	WAVE	
361mm	352mm Holes	-		200mm	160mm Holes
457mm	448mm Holes	MONARCH		350mm	256mm Holes
		150mm	96mm Holes		
DISC		240mm	192mm Holes		
100mm	32mm Holes	340mm	288mm Holes		
200mm	96mm Holes	435mm	384mm Holes		

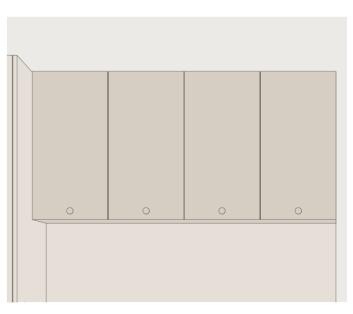
STANDARD POSITIONS FOR KNOB HANDLES



Shaker Cabinets Handles are moved to corners as standard

*Denotes handles suitable size for shaker cabinets


384mm Holes



Other Cabinets Centred handles

SilkSurface Benchtop Colours SilkSurface™

SilkSurface is the right choice for enduring beauty. With a beautiful blend of colours and a realistic natural appearance, these high performance 20mm benchtops are manufactured using a special multi-process technique making them resistant to stains, cracks and chips.



Silk Whisper



Stratiss



Carrara

Calcutta Snow

SilkSurface may be substituted for equivalent colours if required. SilkSurface is manmade slab with an acrylic resin base. As each slab is individual, natural variation in graining and colouring is to be expected. While the colours in this brochure are to the highest standard in printing, it should only be used as an indication of actual product design. Please visit your local showroom to view larger samples.



Scan the QR code to order your free samples.



Luminice



Lapis Salt

SilkSurface Benchtop Colours Continued





Lustra Silk



Ice Nuovo

Opalora



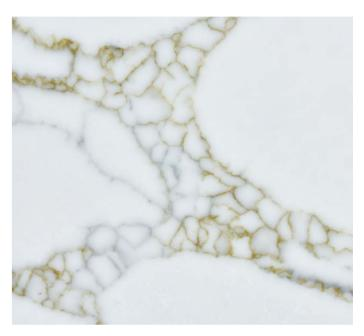
SilkSurface may be substituted for equivalent colours if required. SilkSurface is manmade slab with an acrylic resin base. As each slab is individual, natural variation in graining and colouring is to be expected. While the colours in this brochure are to the highest standard in printing, it should only be used as an indication of actual product design. Please visit your local showroom to view larger samples.



50



Scan the QR code to order your free samples.




Topaz



Albastera

SilkSurface Benchtop Colours Continued



Blanca Granite

Morning Mist

SilkSurface may be substituted for equivalent colours if required. SilkSurface is manmade slab with an acrylic resin base. As each slab is individual, natural variation in graining and colouring is to be expected. While the colours in this brochure are to the highest standard in printing, it should only be used as an indication of actual product design. Please visit your local showroom to view larger samples.



Scan the QR code to order your free samples.



Cobblonite




Terranite


SilkSurface Benchtop Colours Continued



Moonstone



Stratiss Nuovo




Terramoss



SilkSurface may be substituted for equivalent colours if required. SilkSurface is manmade slab with an acrylic resin base. As each slab is individual, natural variation in graining and colouring is to be expected. While the colours in this brochure are to the highest standard in printing, it should only be used as an indication of actual product design. Please visit your local showroom to view larger samples.

SilkSurface™

The Art of Benchtops



SilkSurface fuses the beauty of natural stone with next generation technology. The result - a collection of robust yet elegant designs that enhance every space.

FOR ANY HOME.

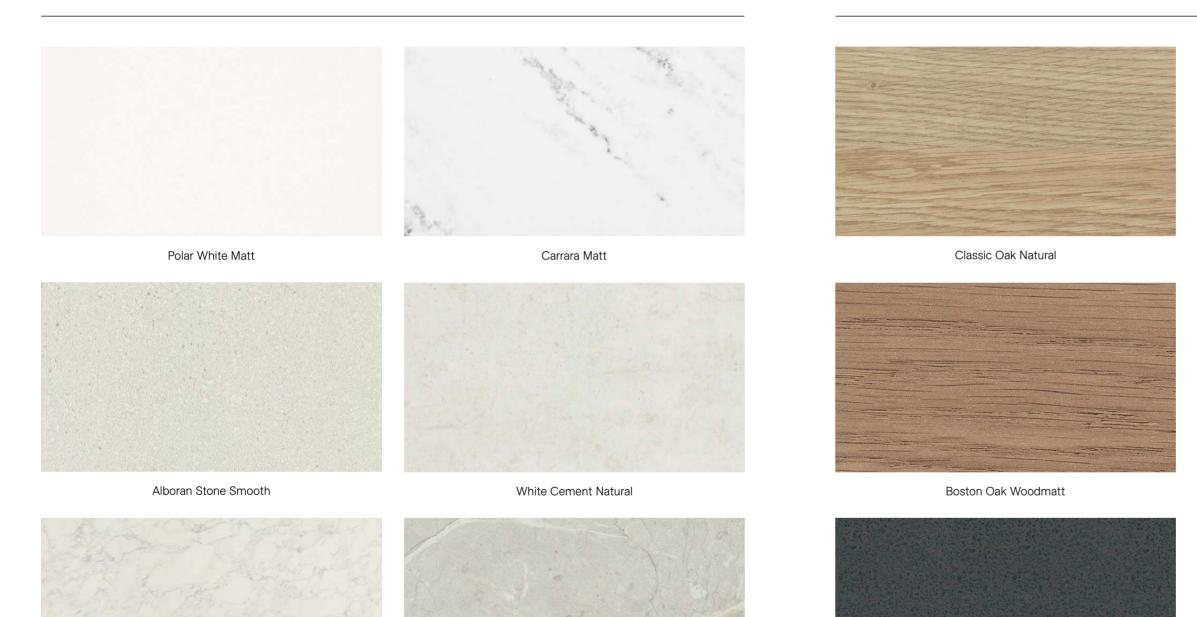
A MODERN DAY MASTERPIECE : Visit silksurface.com.au to order your free sample.





Laminate Benchtop Colours

These laminate benchtops provide a durable and easy clean surface. They are 33mm thick with a radiused front edge and laminated ends. Once you have worked out your cabinet selection, provide us with an overall benchtop length and we will make it to your ordered size.



Avenza Bianco Natural

Portofino Stone Smooth

NOTE: Benchtops are to be purchased with laundry modules and cannot be ordered separately. Maximum length = 3600mm. While the colours in this brochure are to the highest standard in printing, it should only be used as an indication of actual product design. Please visit your local showroom to view larger samples.



Scan the QR code to order your free samples.



Artisan Beamwood Natural



Grigio Grafite Natural



Nero Grafite Natural

Ink Fabrini Matt

Standard Paint Colours

If you're after a sleek, clean look or just wanting to bring colour into your laundry, then a painted finish is the perfect choice. All painted colours are finished with our durable 2 pack polyurethane hardening process, which makes them easy to clean and hard-wearing.



Satin finish standard unless specified for pastel colours. Note for Special Paint Colours: Gloss finishes look distinctly different to sample matt finishes. Painted colours can vary slightly between batches. While the colours in this brochure are to the highest standard in printing, it should only be used as an indication of actual product design. Please visit your local showroom to view larger samples.



Scan the QR code to order your free samples.

Standard Woodgrain Colours

Woodgrain finishes capture the colour and texture of natural timbers such as oak, maple and walnut. They add warmth and colour to your bathroom while being ultra durable, easy to clean and affordable. Choose any of these colours - at no extra cost!





LAMINEX White Painted Wood Matt

LAMINEX Concrete Formwood Texture



POLYTEC Boston Oak Woodmatt



LAMINEX Classic Oak Texture



POLYTEC Angora Oak Woodmatt





POLYTEC Coastal Oak Woodmatt

LAMINEX Rural Oak Texture

Due to manufacturing process grain patterns do not line up across panels. Horizontal grain is standard on laundry base and overhead units. Grain direction may vary. Vertical grain on tall units. Some woodgrains have a matt finish while others have a realistic texture. While the colours in this brochure are to the highest standard in printing, it should only be used as an indication of actual product design. Please visit your local showroom to view larger samples. Colours may be substituted for alternative matching brands.



LAMINEX Tassie Oak Texture



LAMINEX Planked Urban Oak Texture

NOTE: Woodgrain finishes are not available on shaker routed cabinets.



Scan the QR code to order your free samples.



POLYTEC Prime Oak Woodmatt

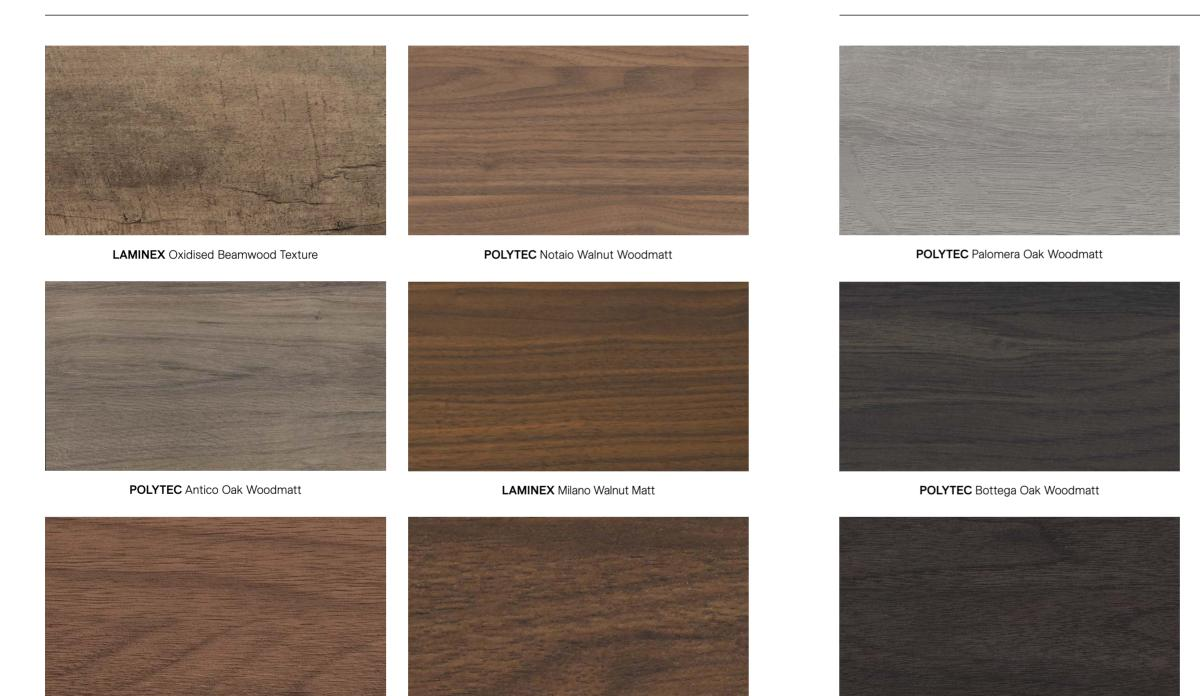


LAMINEX Elegant Oak Texture



LAMINEX Artisan Beamwood Texture

Standard Woodgrain Colours Continued



POLYTEC Florentine Walnut Woodmatt

LAMINEX Aged Walnut Texture

Due to manufacturing process grain patterns do not line up across panels. Horizontal grain is standard on laundry base and overhead units. Grain direction may vary. Vertical grain on tall units. Some woodgrains have a matt finish while others have a realistic texture. While the colours in this brochure are to the highest standard in printing, it should only be used as an indication of actual product design. Please visit your local showroom to view larger samples. Colours may be substituted for alternative matching brands.

POLYTEC Perugian Walnut Woodmatt

NOTE: Woodgrain finishes are not available on shaker routed cabinets.



Scan the QR code to order your free samples.



POLYTEC Havana Oak Woodmatt



POLYTEC Estella Oak Woodmatt

Timberline

www.timberline.com.au

For your nearest distributor go to www.timberline.com.au/stores

PO Box 5004, 22 Myrtle Drive, Armidale NSW 2350 T: (02) 6773 8500 F: (02) 6773 8555 E: sales@timberline.com.au